

# Release Notes for TE100 16.18.0.X



===Firmware Version: V16.18.0.6====

Applicable Model: TE100

Release Date: November 10, 2017

## **Important Note:**

If your TE gateway is set up in an external network, upgrade to this new version to ensure that your TE gateway works stably.

# 1. Optimization

- 1. Improved call quality and stability when the TE gateway is set up in an external network.
- 2. Optimized the system memory and improved the system stability.

# 2. Bug Fixes

3. Fixed the issue that DNS could not work occasionally.



===Firmware Version: V16.18.0.2====

Applicable Model: NeoGate TE100

Release Date: October 25th, 2014

## 1. New Features

1. Added support for uploading custom prompts to NeoGate TE.

2. Added support for E&M signaling.

# 2. Bug Fixes

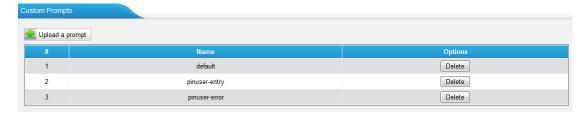
- 1. Fixed the issue that DID could not work if DID numbers were configured on multiple routes.
- 2. Fixed the issue that calls would fail if "Inbound Caller ID" on route page was set to null.
- 3. No special character is limited for Password setting on VoIP trunk page.
- 4. The length of "User Name" and "Authorization Name" is limited to 64 characters. Previously, it was limited to 32 characters.
- 5. Fixed the issue that a call would be transferred if # or \*3 was pressed during the call.

# 3. Instruction (New Features)

## 1. Added support for uploading custom prompts to NeoGate TE.

**Path:** Gateway→Audio Settings→Custom Prompts

**Instruction:** 

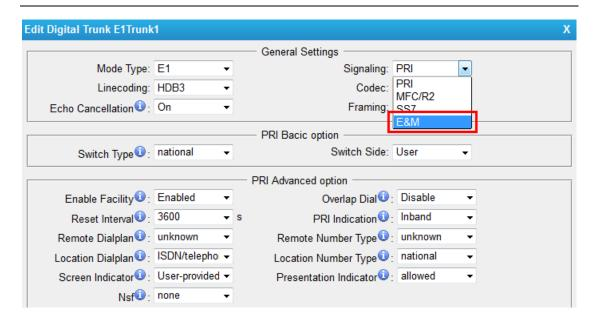


## 2. Added support for E&M signaling.

**Path:** Gateway→Digital Trunk→E1/T1

**Instruction:** 







===Firmware Version: V16.18.0.1====

Applicable Model: NeoGate TE100

Release Date: July 11th, 2014

## 1. New Features

- 1. Updated new logo on Web GUI.
- 2. Added channel status for E1 trunk.
- 3. Added "Packet Capture Tool" on "System Log" page.
- 4. Added T.38 FAX feature.

## 2. Bug Fixes

- 1. Fixed the issue that incoming call to TE100 with blank caller ID would fail.
- 2. Fixed the issue that PPPoE could not obtain the DNS server IP address.
- 3. Fixed the issue that TE100 would responded "2000K" even if the outgoing call through TE100 failed, in which case an error SIP code, like 486,503 etc should be returned.
- 4. Fixed the issue that "Caller ID" field couldn't be set to null on "VoIP Trunk" Advanced Settings page.
- 5. Fixed the issue that DOD settings on E1/T1 trunk could not take effect.
- 6. Fixed the issue that the length of "Hostname/IP" on VoIP Trunk edit page was not enough; the length now is now up to 64 bytes.
- 7. Fixed the issue that the account/ Authorization Name on VoIP Trunk would be invoked as DID number if no DID number had been set on "SIP TO E1" Route, which made it a failure to route the call out through TE100.
- 8. Fixed the issue that SRTP message would be sent out even if it was disabled on the VoIP Trunk which was registered on TE100 by Account Mode.

# 3. Instruction (New Features)

1. Updated new logo on Web GUI. Instruction:



Figure 1 New Logo



## 2. Added channel status for E1 trunk.

**Path:** Status→System Status→E1/T1 Status

## **Instruction:**

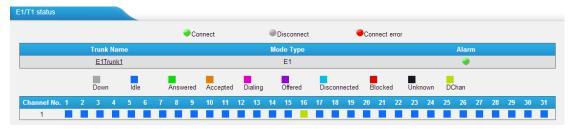


Figure 2 E1/T1 Status

## E1 Trunk

Status	Comment	
	Connected successfully; data stream on the trunk is normal;	
	but the trunk may not work if there is something wrong with	
	the E1 trunk communication protocol.	
	E1 line has been connected to the port; PRI is in	
	corresponding or can't communicate.	
<b>(4)</b>	The port doesn't have E1 line connected.	

## Status of each channel of the E1 trunk:

Status	Comment
Down	The Channel is not connected.
Idle	The channel is idle, ready for use.
Answered	The channel is busy in a call.
Accepted	The channel has accepted the call, but the phone
	does not accept the call, i.e. the phone is ringing.
Dialing	The channel is dialing out.
Offered	The channel is accepting an incoming call.
Disconnected	The channel is requesting to hang up, but the line
	hasn't be released by the other end.
Blocked	At least one end is being blocked on the channel.
Unknown	The channel is being used in a non-call way, or
	status unknown.
DChan	D channel, the control and signaling information is
	being carried.

## 3. Added "Packet Capture Tool" on "System Log" page.



**Path:** System→Reports→System Logs

## **Instruction:**

This feature is used to capture packets for technician. Packet capture tool "Wireshark" is integrated in NeoGate TE100. Users also could specify the destination IP address and port to get the packets.



Figure 3 Packet Capture Tool

## 4. Added T.38 FAX feature.

**Path:** Gateway→Routes Settings→Routes List

## **Instruction:**

T.38 FAX can be enabled on route setting page.

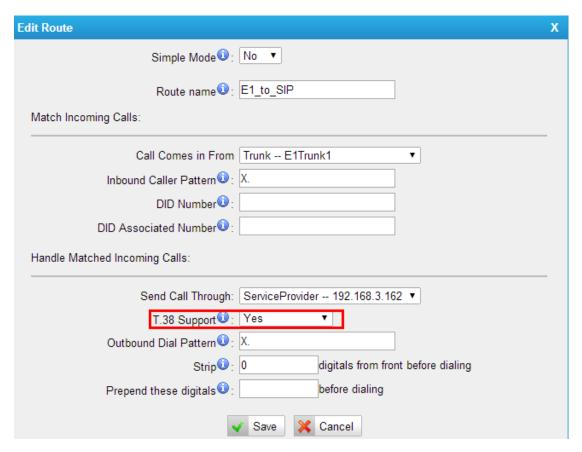


Figure 4 Enable T.38 FAX



**Path:** Gateway→VoIP Settings→SIP Settings

## **Instruction:**

Settings on this page are for the purpose of improving receiving and sending of T.38 FAX.

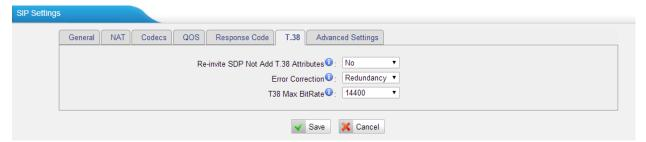


Figure 5 T.38 Settings

[End]